

AH2424, AH3030, and AH3036 Rabbit Hutch

Features:

- Easy to clean, rust resistant galvanized steel construction
- Bottom panel with 1/2 x 1" spacing
- Side and top panels with 1 x 2" spacing
- Spring tension door latch
- Vinyl door guard
- Available in three sizes
- Stackable using Pet LodgeTM Frame Kits
- Complete line of accessories available

Each Rabbit Hutch Contains:

1 Bottom Panel	2 Side Panels	1 Spring
1 Back Panel	1 Top Panel	1 Door Latch
1 Front Panel	4 Vinyl Door	1 Package Wire
1 Door Panel	Guards	Clips

Tools Required:

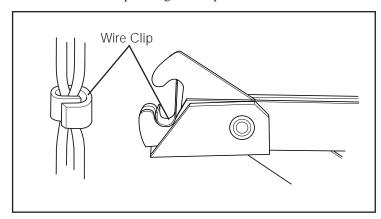
1 ACP2 Wire Clip Pliers. See instructions below.

NOTE: Ordinary pliers do not work -- they will mash rather than curl the clip around the wire.

Using the ACP2 Wire Clip Pliers:

- 1. Place ACC1 Wire Cage Clip in the pliers.
- 2. Position clip next to wires to be fastened.
- **3.** Close the pliers to form clips around wires

CAUTION: Avoid pinching skin in pliers.



Assembly Instructions:

- 1. Lay out the hutch panels as shown in Figures 2 4. Use the illustration that matches your model hutch. You can put the door on the right or left side of the front of the hutch.
- Fasten a clip at each ●. Do not put clips where appears.
 NOTE: You do not need to be exact in placing the clips.
- 3. Raise two panels so that they meet at the corner. Fasten clips at each shown in Figure 5. Repeat for the other corners.
- **4.** Attach the door on the **inside** of the hutch using clips at each shown in Figure 6.
- **5.** Attach the spring and door latch as shown in Figure 6.
- **6.** Slide the vinyl door guards over the edge of the door opening.




Figure 1

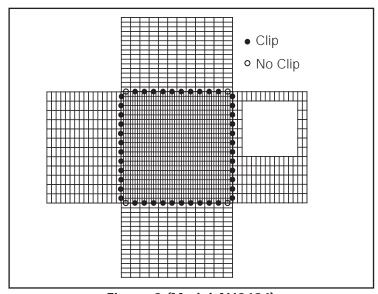


Figure 2 (Model AH2424)

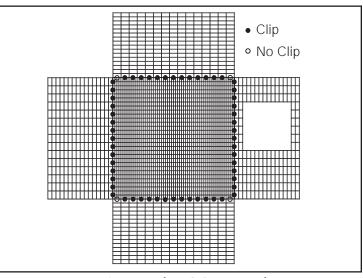


Figure 3 (Model AH3030)



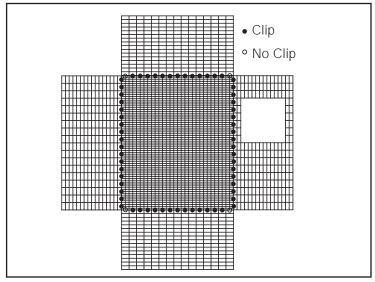


Figure 4 (Model AH3036)

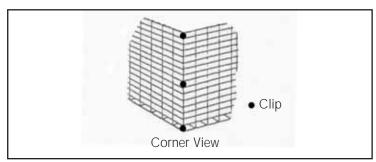


Figure 5

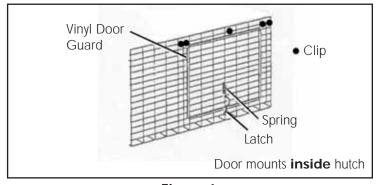


Figure 6

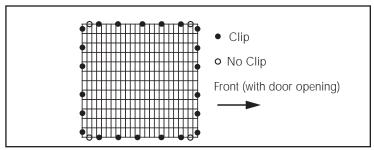


Figure 7 (Model AH2424 Top Panel)

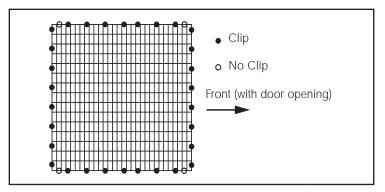


Figure 8 (Model AH3030 Top Panel)

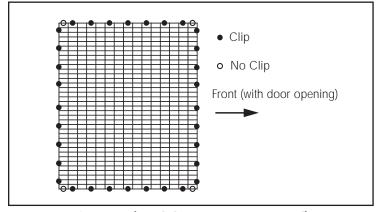


Figure 9 (Model AH3036 Top Panel)

Accessories

- Wire Cage Clips (ACC1)
- Wire Clip Pliers (ACP2)
- Small Animal Water Bottles (AW8, AW16, and AW32)
- Clear Series Water Bottles (CPB8, CPB16, and CPB32)
- Plastic Cage Cups (ACU1, ACU2, and ACU4)
- Galvanized Cage Cup (ACU5)
- Salt Spool and Hanger (SSH2)
- Hay Rack (153171)
- Frame Kits (AHFK24, and AHFK30)

- Small Animal Feeders with metal bottom and lid (AF3ML, AF5ML, and AF7ML)
- Small Animal Feeders with sifter bottom (AF3S, AF5S, and AF7S)
- Small Animal Feeders with sifter bottom and lid (AF3SL, AF5SL, and AF7SL)
- Urine Guard Kits (AUG2424, AUG3030, and AUG3036)
- Galvanized Dropping Pans (ADP2424, ADP3030, and ADP3036)
- Plastic Dropping Pan (PDP2424)